# fluid

#### **Specifications:**

- → Metal construction for durability and reliability
- Pressure balancing volume control with 2-way, two handle diverting
- → Max-temperature limit stop for added safety
- → Integral stop check valves for easy maintenance
- → ADA compliant with Alternate Handle below
- → Requires the fluid F1012B or F1022B pressure balancing valve, (sold separately and available with shut off or \*\*sharing in solder, PEX and PEX-W.)

### **Components:**

F1001TMB	Sleeve Tube and Cap
FP6028341MB	Wisdom Handle
FP801013MB	Diverter Sleeve
FP605652MB	Diverter Handle
FP6001142MB-2PB	Round Cover Plate
FP6006008MB	16" Shower Arm
FP6002150MB	8" Rain Showerhead
FP6057034MB	Pipe Tub Spout

\*\*sharing available where allowed by code

Kit with Alternate Handle: F282211TMB-AR





## Wisdom Tub & 8" Rain Showerhead Trim Kit

F282211TMB



#### **Features:**







Bubble Level



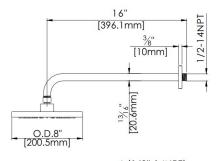
Speed Connect

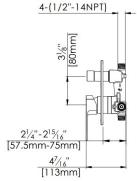
Matte Black (MB)

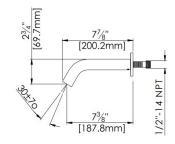
# fluid

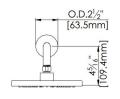
#### **Technical Drawing**

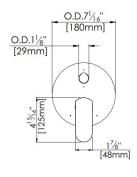
## F282211TMB



















### **Warranty:**

Limited Lifetime Faucet Warranty against material and manufacturing defects for residential use.

2 Year Limited Warranty on all industrial, commercial and business applications.

### **Codes and Standards:**

ANSI/ASME A112.18.1 CSA B125.1 IAPMO / cUPC Listed ADA Compliant (with ADA handle)

#### Flow Rate:

Showerhead 1.8 gpm @ 60 psig

Low Flow Alternative: Shower Head @ 1.5 gpm: **F282211TMB-15**