## fluid

#### **Specifications:**

- Stainless Steel Construction
- Round Hand Shower is made of metal with silicon, self-cleaning nozzles
- → Adjustable Slide Bar allows you to change hand shower height
- 8" Swivelling Switch Shower Arm for adjustable positioning
- > Reversible Hose Elbow installs left or right
- > Water Inlet is located at the top installation post
- Built in Check Valve prevents backflow
- Requires the fluid F1001B or F1021B pressure balancing valve (sold separately and available with shut off, PEX and PEX-W)

#### **Components:**

F1001T	Sleeve Tube and Cap
FP6001035-1PB	Round Cover Plate
FP6028341	Wisdom Handle
FP933000	26" Main Slide Bar (Round Trim)
FP900208	8" Shower Arm with 2" Riser
FP6001048	Round Hand Shower *
FP6000350	6" Round Shower Head
FP6001006	60" Shower Hose *

## Wisdom Switch Shower & **Hand Shower Trim Kit**

F281014T-TALL

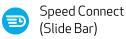


#### Features:









**Bubble Level** 

Polished Chrome (CP), Brushed Nickel (BN), and Matte Black (MB)

FP6001007MB Hose | FP6006048MB Hand Shower

Matte Black Specific Components

fluid by Sustainable Solutions

**Email:** help@sustainablesolutions.com

**Toll Free:** 18004607019

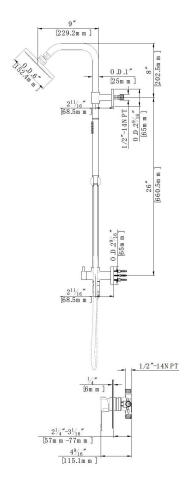
F281014T-TALL May 2025

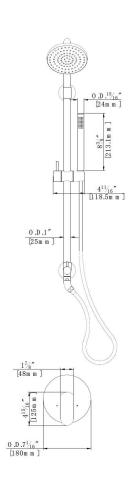
**WEBSITE** 

# fluid

#### **Technical Drawing**

## F281014T-TALL











### Warranty

Limited Lifetime Faucet Warranty against material and manufacturing defects for residential use.

2 Year Limited Warranty on all industrial, commercial and business applications.

### **Codes and Standards:**

ANSI/ASME A112.18.1 CSA B125.1 IAPMO / cUPC Listed ADA Compliant

#### **Flow Rate:**

Showerhead 1.8 gpm @ 60 psig Hand Shower 1.8 gpm @ 60 psig Low Flow Alternative: Showerhead and Hand Shower @ 1.5 gpm: **F281014T-TALL-15** 

fluid by Sustainable Solutions

Email: help@sustainablesolutions.com

**Toll Free:** 18004607019

F281014T-TALL May 2025

**WEBSITE**