## fluid

#### **Specifications:**

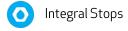
- Stainless Steel Construction
- 5-Function Shower Head
- 3-Function Hand Shower
- Diverting Tub Spout features slip fit installation
- Adjustable Slide Bar allows you to change hand shower height
- 8" Swivelling Switch Shower Arm for adjustable positioning
- > Reversible Hose Elbow installs left or right
- → **Water Inlet** is located at the top installation post
- > Built in Check Valve prevents backflow
- Requires the fluid F1001B or F1021B pressure balancing valve (sold separately and available with shut off, PEX and PEX-W)

#### **Components:**

F1001T	Sleeve Tube and Cap
FP6001035-1PB	Round Cover Plate
FP6018041	Utopia handle
FP933000	26" Main Slide Bar (Round Trim)
FP900208-TALL	8" Shower Arm with 6" Riser
FP40120	3-Function Round Hand Shower
FP20100	5-Function Showerhead
FP6001006	60" Shower Hose
FP6098034L	Curved Diverting Tub Spout

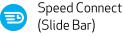
#### **Features:**







Bubble Level



Slip Fit (Tub Spout)

# Utopia Switch Tub, Shower & Hand Shower Trim Kit

F181070T-TALL



Polished Chrome (CP), and Brushed Nickel (BN)

fluid by **Sustainable Solutions** 

Email: help@sustainablesolutions.com

**Toll Free:** 18004607019

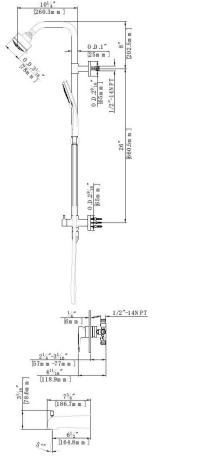
F181070T-TALL May 2025

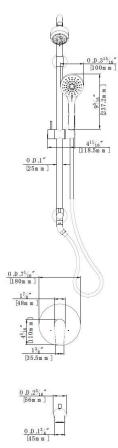
**WEBSITE** 

## fluid

#### **Technical Drawing**

### F181070T-TALL









### Warranty

Limited Lifetime Faucet Warranty against material and manufacturing defects for residential use.

2 Year Limited Warranty on all industrial, commercial and business applications.

#### **Codes and Standards:**

ANSI/ASME A112.18.1 CSA B125.1 IAPMO / cUPC Listed

#### Flow Rate:

Showerhead 1.8 gpm @ 60 psig
Hand Shower 1.8 gpm @ 60 psig
Tub Spout 4.5 gpm @ 60 psig
Low Flow Alternative: Showerhead
and Hand Shower @ 1.5 gpm: **F181070T-TALL-15** 

fluid by Sustainable Solutions

Email: help@sustainablesolutions.com

**Toll Free:** 18004607019

F181070T-TALL May 2025

**WEBSITE**