# fluid

### **Specifications:**

- → Metal construction for durability and reliability
- → Pressure balancing volume control (2-way, single handle diverting)
- → Max-temperature limit stop for added safety
- → Integral stop check valves for easy maintenance
- > Valve and trim packages are sold separately
- Requires the fluid F1002B pressure balancing valve, (sold separately and available with shut off in solder, PEX and PEX-W.)

#### **Components:**

F1001TMB	Cartridge Sleeve
FP6024041MB	Citi Handle
FP6001035-2PS	Cover Plate
FP6016008MB	8" Shower Arm
FP10120MB	4" Shower Head
FP6055035MB	Round Tub Spout

# Citi Tub and 4" Shower Head Trim Kit

F244116TMB







#### **Features:**



Requires F1002B



Bubble Level



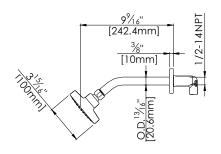
Integral Stops

Available in Matte Black

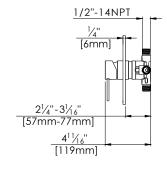
# fluid

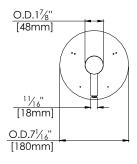
### **Technical Drawing**

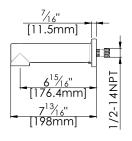
## F244116TMB



















### Warranty:

Limited Lifetime Faucet Warranty against material and manufacturing defects for residential use.

2 Year Limited Warranty on all industrial, commercial and business applications.

#### **Codes and Standards:**

ANSI/ASME A112.18.1, CSA B125.1, IAPMO / cUPC Listed, EPA Watersense Listed

#### Flow Rate:

Shower Head 1.8 gpm @ 60 psig Tub Spout 4.5 gpm @ 60 psig

Low Flow Alternative: Shower Head @ 1.5 gpm: **F244116TMB-15**