fluid

Specifications:

- → Metal construction for durability and reliability
- > Pressure balancing volume control (non-diverting)
- → Max-temperature limit stop for added safety
- → Integral stop check valves for easy maintenance
- > Valve and trim packages are sold separately
- → Requires the fluid F1001B pressure balancing valve, (sold separately and available with shut off in solder, PEX and PEX-W.)

Components:

F1001TMB	. Cartridge Sleeve
FP6024041MB	. Citi Handle
FP6001035-1PB	. Cover Plate
FP6016008MB	. 8" Shower Arm
FP6000350MB	. 6" Shower Head
FP6001007MB	. Round Diverting Tub Spout

Citi Tub and 6" Shower Head Trim Kit

F241038TMB

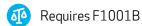






Available in Matte Black

Features:





Bubble Level

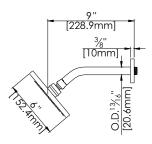


Integral Stops

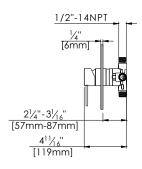
fluid

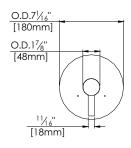
Technical Drawing

F241038TMB

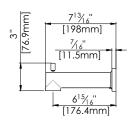


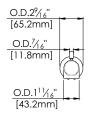












Warranty:

Limited Lifetime Faucet Warranty against material and manufacturing defects for residential use.

2 Year Limited Warranty on all industrial, commercial and business applications.

Codes and Standards:

ANSI/ASME A112.18.1, CSA B125.1, IAPMO / cUPC Listed, EPA Watersense Listed

Flow Rate:

Shower Head 1.8 gpm @ 60 psig Tub Spout 4.5 gpm @ 60 psig

Low Flow Alternative: Shower Head @ 1.5 gpm: **F241038TMB-15**