# fluid

## **Specifications:**

- → Metal construction for durability and reliability
- → Pressure balancing volume control with 2-way diverter
- → Maximum temperature limit stop for added safety
- → Integral stop check valves for easy maintenance
- → Valve and trim packages are sold separately
- Requires the fluid F1012B pressure balancing valve, (sold separately and available in solder, PEX and PEX-W, F1960 Expansion PEX.)

#### **Components:**

F1001T	Sleeve Tube and Cap
FP6019041	Yaletown Handle
FP801013	Diverter Sleeve
FP605652	Diverter Handle
FP6001142-2PB	Round Cover Plate
FP20100	5 Function Shower Head
FP6016008	8" Shower Arm
FP6095035	Slim Tub Spout

Kit with Alternate ADA Diverter Handle: **F192305T-AR** 



## Yaletown 5 Function Shower Head & Tub Spout Trim Kit

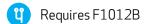
F192305T

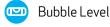






#### **Features:**







Speed Connect

Polished Chrome (CP), Brushed Nickel (BN) and Matte Black (MB)

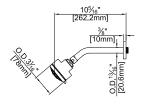




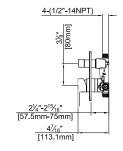


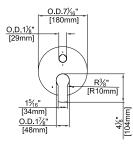
### **Technical Drawing**

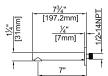
F192305T



















Codes and Standards: ANSI/ASME A112.18.1, CSA B125.1, IAPMO / cUPC Listed, EPA Watersense Listed

### **Warranty:**

Limited Lifetime Faucet Warranty against material and manufacturing defects for residential use.

2 Year Limited Warranty on all industrial, commercial and business applications.

#### **Kit Variations:**

Kit with ADA diverter handle:

F192305T-AR

Kit with square style cover plate & diverter handle: **F192305T-S** 

#### Flow Rate:

Shower Head 1.8 gpm @ 60 psig Tub Spout 4.5 gpm @ 60 psig

Low Flow Alternative: Shower Head @ 1.5 gpm: **F192305T-15**