fluid

Citi Tub & Rain Shower Trim Kit

Specifications:

- → Metal construction for durability and reliability
- → Pressure balancing volume control with 2-way, two handle diverting
- → Max-temperature limit stop for added safety
- → Integral stop check valves for easy maintenance
- Requires the fluid F1012B pressure balancing valve, (sold separately and available in solder, PEX and PEX-W.)

Components:

| F1001T | . Cartridge Sleeve |
|---------------|-----------------------|
| FP6024041 | . Citi Handle |
| FP801013 | . Diverter Sleeve |
| FP605652 | . Diverter Handle |
| FP6001142-2PB | . Cover Plate |
| FP6006008 | . 16" Shower Arm |
| FP6002050 | . 8" Rain Shower Head |
| FP6057034 | . Pipe Tub Spout |

F242202T







Features:





Integral Stops

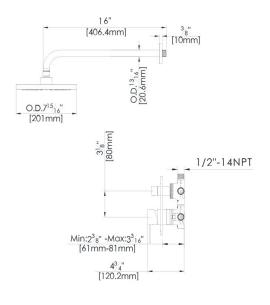
Speed Connect

Available in Polished Chrome (CP) and Brushed Nickel (BN)

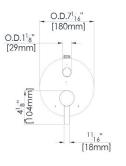


Technical Drawing

F242202T



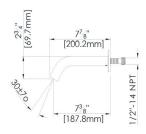














Codes and Standards: ANSI/ASME A112.18.1, CSA B125.1, IAPMO / cUPC Listed, EPA Watersense Listed

Warranty:

Limited Lifetime Faucet Warranty against material and manufacturing defects for residential use.

2 Year Limited Warranty on all industrial, commercial and business applications.

Kit Variations:



Kit with alternate ADA diverter handle: **F242202T-AR**

Flow Rate:

Shower Head 1.8 gpm @ 60 psig Tub Spout 4.5 gpm @ 60 psig