fluid

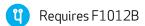
Specifications:

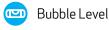
- → Metal construction for durability and reliability
- Pressure balancing volume control with 2-way two handle diverting
- → Maximum emperature limit stop for added safety
- → Integral stop check valves for easy maintenance
- > Valve and trim packages are sold separately
- Requires the fluid F1012B pressure balancing valve, (vailable in solder, PEX and PEX-W.)

Components:

F1001T	Cartridge Sleeve
FP6019041	Yaletown Handle
FP801013	Diverter Sleeve
FP605652	Diverter Handle
FP6001142-2PB	Cover Plate
FP40120	3 Function Hand Shower
FA802	Slide Bar with outlet
FP6001006	60" Shower Hose
FP6095035	Slimline Tub Spout

Features:





Integral Stops

Speed Connect

Yaletown Tub & Hand Shower Trim Kit

F192253T

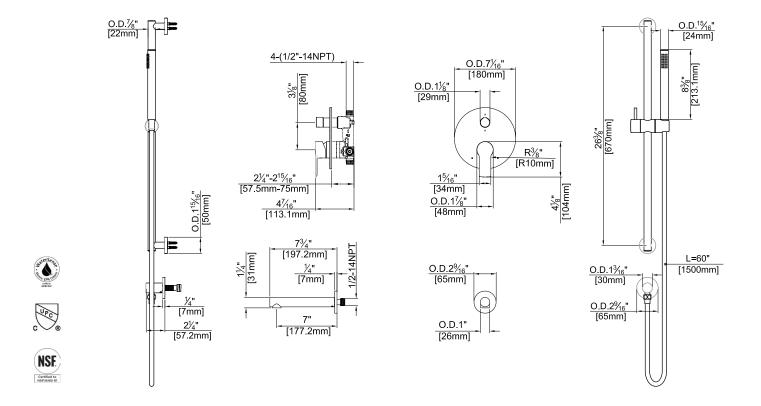


Polished Chrome (CP), Brushed Nickel (BN) and Matte Black (MB)



Technical Drawing

F192253T



Codes and Standards: ANSI/ASME A112.18.1, CSA B125.1, IAPMO / cUPC Listed, EPA Watersense Listed

Warranty:

Limited Lifetime Faucet Warranty against material and manufacturing defects for residential use.

2 Year Limited Warranty on all industrial, commercial and business applications.

Kit Variations:



Kit with alternate ADA diverter handle: **F192253T-AR**

Flow Rate:

Hand Shower 1.8 gpm @ 60 psig Tub Spout 4.5 gpm @ 60 psig

Low Flow Alternative: Hand Shower @ 1.5 gpm: **F192253T-15**