# fluid

## **Specifications:**

- → Metal construction for durability and reliability
- Pressure balancing volume control with 2-way two handle diverting
- → Max-temperature limit stop for added safety
- → Integral stop check valves for easy maintenance
- Valve and trim packages are sold separately
- Requires the fluid F1012B pressure balancing valve, (available in solder, PEX and PEX-W.)

### **Components:**

F1001T	Cartridge Sleeve
FP6019041	Yaletown Handle
FP801013	Diverter Sleeve
FP605652	Diverter Handle
FP6001142-2PB	Cover Plate
FP6016008	8" Shower Arm
FP6000350	6" Shower Head
FP6057034	Pipe Tub Spout

## Yaletown Tub & 6" Shower Head Trim Kit

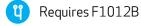
F192251T

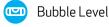






#### **Features:**





Integral Stops

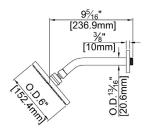
Speed Connect

Polished Chrome (CP), Brushed Nickel (BN) and Matte Black (MB)

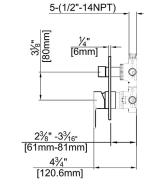
## fluid

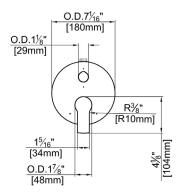
### **Technical Drawing**

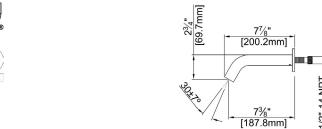
F192251T

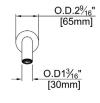












Codes and Standards: ANSI/ASME A112.18.1, CSA B125.1, IAPMO/cUPC Listed, EPA Watersense Listed

## **Warranty:**

Limited Lifetime Faucet Warranty against material and manufacturing defects for residential use.

2 Year Limited Warranty on all industrial, commercial and business applications.

### **Kit Variations:**



Kit with alternate ADA diverter handle: **F192251T-AR** 

#### Flow Rate:

Shower Head 1.8 gpm @ 60 psig Tub Spout 4.5 gpm @ 60 psig

Low Flow Alternative: Hand Shower @ 1.5 gpm: **F192251-15**