fluid

Specifications:

- → Metal construction for durability and reliability
- → Pressure balancing volume control
- → Max-temperature limit stop for added safety
- → Integral stop check valves for easy maintenance
- > Valve and trim packages are sold separately
- → Requires the fluid F1001B pressure balancing valve, (sold separately and available in solder, PEX and PEX-W.)

Components:

F1001T	. Cartridge Sleeve
FP6016041	. Quad Handle
FP6001033-1PB	. Square Cover Plate
FP20100	. 5 Function Shower Head
FP6027008	.8" Shower Arm
FP6098034L	. Curved Diverting Tub Spout

Quad Curved Diverting Tub Spout & 5 Function Shower Trim Kit

F161209T







Features:



Requires F1001B



Bubble Level



Integral Stops

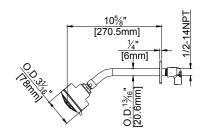


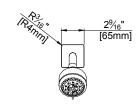
Slip Fit

Polished Chrome (CP), Brushed Nickel (BN) and Matte Black (MB)

Technical Drawing

F161209T



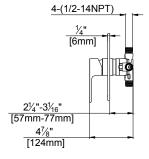


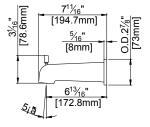


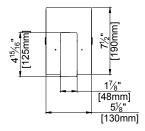














Warranty:

Limited Lifetime Faucet Warranty against material and manufacturing defects for residential use.

2 Year Limited Warranty on all industrial, commercial and business applications.

Codes and Standards:

ANSI/ASME A112.18.1 CSA B125.1 IAPMO / cUPC Listed EPA Watersense Listed

Flow Rate:

Shower Head 1.8 gpm @ 60 psig Tub Spout 4.5 gpm @ 60 psig

Low Flow Alternative: Shower Head @ 1.5 gpm: F161209T-15