# fluid

## **Specifications:**

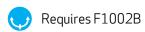
- → Metal construction for durability and reliability
- → Pressure balancing with 2-way single handle diverting and temperature control
- → Maximum temperature limit stop for added safety
- → Integral stop check valves for easy maintenance
- → Valve and trim packages are sold separately
- Requires the fluid F1002B pressure balancing valve, (sold separately and available in solder, PEX and PEX-W, F1960 Expansion PEX.)

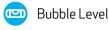
#### **Components:**

F1001T	Cartridge Sleeve
FP6019041	Yaletown Handle
FP6001035-2PS	Round Cover Plate
FP6016008	8" Shower Arm
FP10120	4" Round Shower Head
FP40120	3 Function Hand Shower*
FA802	Slide Bar with Integral Outlet
FP6001006	60" Shower Hose*

\* Matte Black kit features the FP6001007MB Shower Hose & FP40130MB 3 Function Hand Shower

#### **Features:**







Speed Connect

# Yaletown 4" Shower Head & Hand Shower on Slide Bar Trim Kit

F194111T

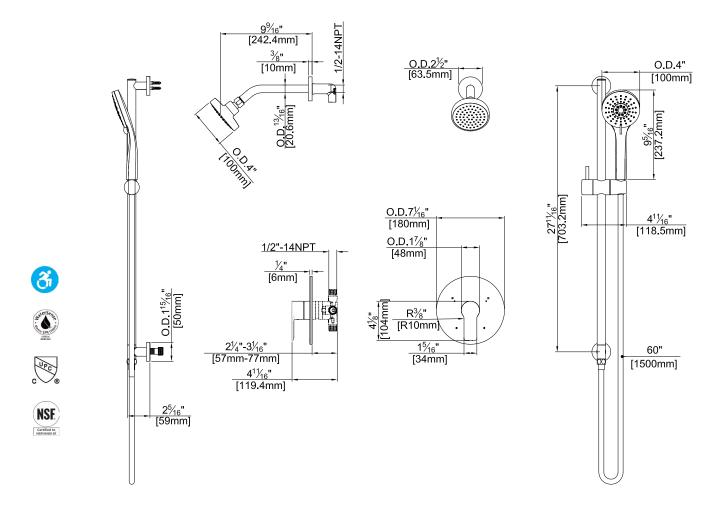


Polished Chrome (CP), Brushed Nickel (BN) and \*Matte Black (MB)

# fluid

### **Technical Drawing**

F194111T



### **Warranty:**

Limited Lifetime Faucet Warranty against material and manufacturing defects for residential use.

2 Year Limited Warranty on all industrial, commercial and business applications.

### **Codes and Standards:**

ANSI/ASME A112.18.1 CSA B125.1 IAPMO / cUPC Listed EPA Watersense Listed

#### Flow Rate:

Shower Head 1.8 gpm @ 60 psig Hand Shower 1.8 gpm @ 60 psig

Low Flow Alternative: Shower Head & Hand Shower @ 1.5 gpm: **F194111T-15**