fluid

Specifications:

- → Metal construction for durability and reliability
- → Pressure balancing volume control with 2-way two handle diverting
- Maximum temperature limit stop for added safety
- Integral stop check valves for easy maintenance
- > Valve and trim packages are sold separately
- Requires the fluid F1012B pressure balancing valve, (sold separately and available with shut off or **sharing in solder, PEX and PEX-W.)

Components:

E1001T	C CI
F1001T	. Cartridge Sleeve
FP6024041	. Citi Handle
FP801013	. Diverter Sleeve
FP605752	. Diverter Handle
FP6001143-2PB	. Round Cover Plate
FP6016008	. 8" Shower Arm
FP6000350	. 6" Shower Head
FP40120	. 3 Function Hand Shower*
FA802	. Slide Bar With Integral Outlet
FP6001006	. 60" Shower Hose*

Matte black version features the FP6001007MB
Shower Hose & FP40130MB Hand Shower.

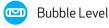
**sharing available where allowed by code

Kit with Alternate Handle: F242028T-AR



Features:





Integral Stops



Citi 6" Shower Head & 3 Function Hand Shower Trim Kit

F242028T





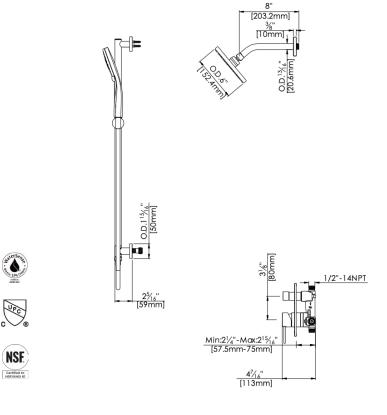


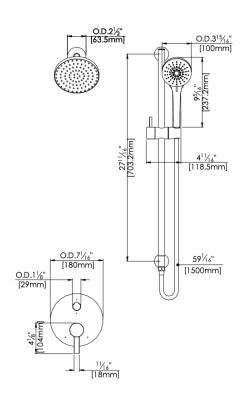
Polished Chrome (CP), Brushed Nickel (BN) and Matte Black (MB)

F242028T October 2023

Technical Drawing

F242028T





Codes and Standards: ANSI/ASME A112.18.1, CSA B125.1, IAPMO / cUPC Listed, EPA Watersense Listed

Warranty:

Limited Lifetime Faucet Warranty against material and manufacturing defects for residential use.

2 Year Limited Warranty on all industrial, commercial and business applications.

Kit Variations:

Kit with ADA diverter handle:

F242028T-AR

Kit with square style cover plate & diverter handle: **F242028T-S**

Flow Rate:

Shower Head 1.8 gpm @ 60 psig Hand Shower 1.8 gpm @ 60 psig

Low Flow Alternative: Shower Head & Hand Shower @ 1.5 gpm: **F242028T-15**

F242028T October 2023