fluid

Specifications:

- → Metal construction for durability and reliability
- → Pressure balancing volume control with 2-way, diverter with shut off or sharing
- → Max-temperature limit stop for added safety
- → Integral stop check valves for easy maintenance
- > Valve and trim packages are sold separately
- Requires the fluid F1012B pressure balancing valve, (sold separately and available with shut off in solder, PEX and PEX-W.)

Components:

F1001T	Sleeve Tube and Cap
FP6028341	. Wisdom Handle
FP801013	Diverter Sleeve
FP605652	Diverter Handle
FP6001142-2PB	Round Cover Plate
FP20100	5 Function Shower Head
FP6016008	8" Shower Arm
FP6041034	Wisdom Tub Spout

Kit with Alternate Handle: F282305T-AR



Wisdom Tub & 5 Function Shower Trim, (Two handle)

F282305T







Features:



 $Requires\,F1012B$



Bubble Level



Integral Stops



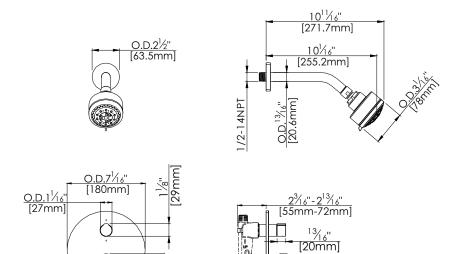
Speed Connect

Polished Chrome (CP), Brushed Nickel (BN) and Matte Black (MB)

fluid

Technical Drawing

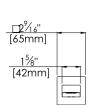
F282305T



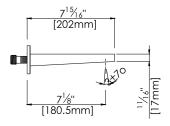








1⁷/₈" [48mm]



1³/16" [29.9mm]

Warranty:

Limited Lifetime Faucet Warranty against material and manufacturing defects for residential use.

2 Year Limited Warranty on all industrial, commercial and business applications.

Codes and Standards:

1/2-14NPT

ANSI/ASME A112.18.1 CSA B125.1 IAPMO / cUPC Listed

Flow Rate:

Shower Head 1.8 gpm @ 60 psig Tub Spout 4.5 gpm @ 60 psig

Low Flow Alternative: Shower Head @ 1.5 gpm: **F282305T-15**