## fluid

### **Specifications:**

- → Metal construction for durability and reliability
- → Pressure balancing volume control
- → Max-temperature limit stop for added safety
- → Integral stop check valves for easy maintenance
- → Valve and trim packages are sold separately
- Requires the fluid F1001B pressure balancing valve, (sold separately and available in solder, PEX and PEX-W.)

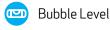
### **Components:**

F1001T	Sleeve Tube and Cap
FP6028341	Wisdom Handle
FP6001035-1PB	Round Cover Plate
FP900208	8" Switch Shower Arm
FP6000350	6" Shower Head
FP6001048	Round Hand Shower Wand*
FP933000	Switch Slide Bar
FP6001006	60" Shower Hose*

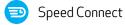
Matte black uses an FP6001007MB Shower Hose & FP6006048MB Round Shower Wand

#### **Features:**









# Wisdom 6" Switch Shower Head & Hand Shower Wand Trim Kit

F281014T

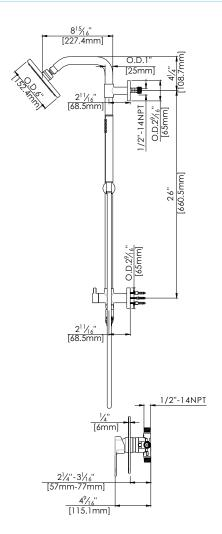


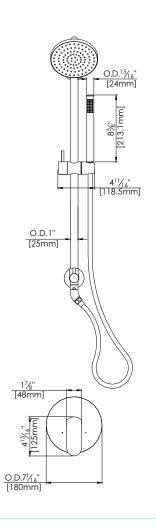
Polished Chrome (CP), Brushed Nickel (BN) and Matte Black (MB)

# fluid

### **Technical Drawing**

F281014T











### **Warranty:**

Limited Lifetime Faucet Warranty against material and manufacturing defects for residential use.

2 Year Limited Warranty on all industrial, commercial and business applications.

### **Codes and Standards:**

ANSI/ASME A112.18.1 CSA B125.1 IAPMO / cUPC Listed

#### Flow Rate:

Shower Head 1.8 gpm @ 60 psig Hand Shower 1.8 gpm @ 60 psig

Low Flow Alternative: Hand Shower & Shower Head @ 1.5 gpm: **F281014T-15**