## fluid

### **Specifications:**

- → Metal construction for durability and reliability
- → Pressure balancing 2 way diverting volume control
- → Max-temperature limit stop for added safety
- → Integral stop check valves for easy maintenance
- → Valve and trim packages are sold separately
- → Requires the fluid F1002B pressure balancing valve, (sold separately and available in solder, PEX and PEX-W.)
- → ADA Compliant

#### **Components:**

F1001T	Sleeve Tube and Cap
FP6024041	Citi Handle
FP6001035-2PS	Round Cover Plate
FP6055035	7.5" Round Tub Spout
FP6016008	8" Shower Arm
FP10120	4" Round Shower Head

# Citi Round Tub Spout & 4" Shower Trim Kit (F1002B)

F244116T







#### **Features:**



Requires F1002B



**Bubble Level** 



Integral Stops



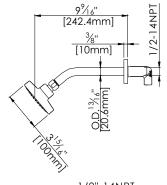
Slip Fit Connection

Polished Chrome (CP), Brushed Nickel (BN) and Matte Black (MB)

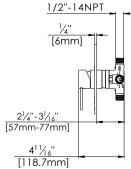
## fluid

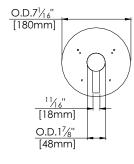
### **Technical Drawing**

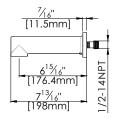
F244116T





















### **Warranty:**

Limited Lifetime Faucet Warranty against material and manufacturing defects for residential use.

2 Year Limited Warranty on all industrial, commercial and business applications.

### **Codes and Standards:**

ANSI/ASME A112.18.1 CSA B125.1 IAPMO / cUPC Listed EPA Watersense Listed

#### Flow Rate:

Shower Head 1.8 gpm @ 60 psig Tub Spout 4.5 gpm @ 60 psig

Low Flow Alternative: Shower Head @ 1.5 gpm: **F244116T-15**