## fluid

#### **Specifications:**

- → Metal construction for durability and reliability
- → Pressure balancing volume control
- → Max-temperature limit stop for added safety
- → Integral stop check valves for easy maintenance
- > Valve and trim packages are sold separately
- Requires the fluid F1001B pressure balancing valve, (sold separately and available in solder, PEX and PEX-W.)

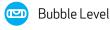
#### **Components:**

F1001T	Cartridge Sleeve
FP6024041	Citi Handle
FP6001035-1PB	Round Cover Plate
FP900208	8" Switch Shower Arm
FP20100	5 Function Shower Head
FP40120	3 Function Hand Shower
F933002	18" Switch Slide Bar
FP6001006	60" Shower Hose

 Matte black uses an FP6001007MB Shower Hose & FP40130MB 3 Function Hand Shower

#### **Features:**





Integral Stops

### 5-Function 18" Switch Shower Trim Kit

F241207T-18



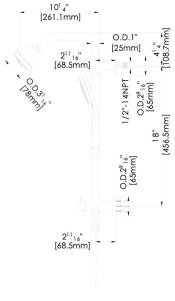
Polished Chrome (CP), Brushed Nickel (BN) and Matte Black (MB)

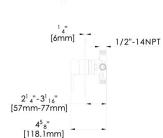


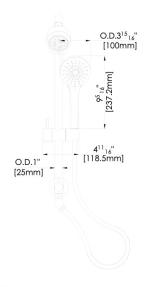
# fluid

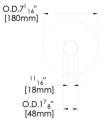
#### **Technical Drawing**

### F241207T-18











**Warranty:** 

### Limited Lifetime Faucet Warranty against material and manufacturing defects for residential use.

2 Year Limited Warranty on all industrial, commercial and business applications.

#### **Codes and Standards:**

ANSI/ASME A112.18.1 CSA B125.1 IAPMO / cUPC Listed EPA Watersense Listed

#### **Flow Rate:**

Hand Shower 1.8 gpm @ 60 psig

Low Flow Alternative: Hand Shower & Shower Head @  $1.5\,\mathrm{gpm}$ :

F241207T-18-15