fluid

Specifications:

- → Metal construction for durability and reliability
- Pressure balancing volume control with 2-way two handle diverting
- → Maximum temperature limit stop for added safety
- → Integral stop check valves for easy maintenance
- → Valve and trim packages are sold separately
- Requires the fluid F1012B pressure balancing valve, (sold separately and available in solder, PEX and PEX-W, F1960 Expansion PEX.)

Components:

F1001T	Cartridge Sleeve
FP6019041	Yaletown Handle
FP801013	Diverter Sleeve
FP605652	Diverter Handle
FP6001142-2PB	Round Cover Plate
FP6006008	16" Shower Arm
FP6002050	8" Brass Rain Shower Head*
FP6095035	. Slim Tub Spout

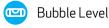
 Matte Black kits feature the alternate FP6002150MB ABS Rain Shower Head

Kit with Alternate ADA Diverter Handle: **F192202T-AR**



Features:





Integral Stops

Speed Connect

Yaletown Rain Shower Head & Tub Spout Trim Kit

F192202T







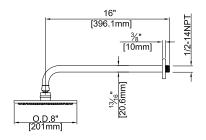
Polished Chrome (CP), Brushed Nickel (BN) and *Matte Black (MB)

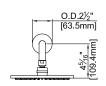


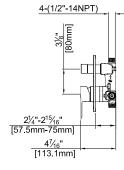
fluid

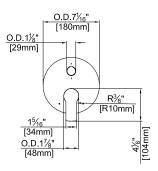
Technical Drawing

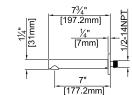
F192202T



















Codes and Standards: ANSI/ASME A112.18.1, CSA B125.1, IAPMO / cUPC Listed, EPA Watersense Listed

Warranty:

Limited Lifetime Faucet Warranty against material and manufacturing defects for residential use.

2 Year Limited Warranty on all industrial, commercial and business applications.

Kit Variations:

Kit with ADA diverter handle:

F192202T-AR

Kit with square style cover plate & diverter handle: **F192202T-S**

Flow Rate:

Shower Head 1.8 gpm @ 60 psig Tub Spout 1.8 gpm @ 60 psig