

# **SPECIFICATIONS**

#### **Specifications**

- Metal construction for durability and reliability
- Pressure balancing volume control valve
- Max-temperature limit stop for added safety
- Integral stop check valves for easy maintenance
- Curved round tub spout with fluid slip fit connection
- Requires pressure balancing valve with shut off F1001B or F1001B-PEX or F1001B-PEX-W
- Valve and trim packages are sold separately

#### **Finish**

- CP (Chrome Plated)
- BN (PVD Brushed Nickel)
- MB (Matte Black)

#### Flow Rate

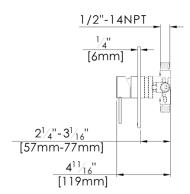
Tub Spout 4.5 gpm @ 60 psig

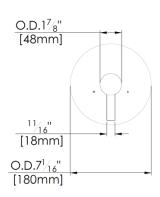
## **Codes and Standards**

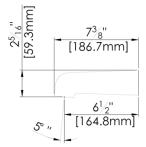
- ANSI/ASME A112.18.1
- CSA B125.1
- IAPMO / cUPC

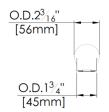
## Warranty

- Limited Lifetime Faucet Warranty against material and manufacturing defects for residential use.
- 2 Year Limited Warranty on all industrial, commercial and business applications.









# fluid Citi Series Tub Spout Trim Kit Model: F241059T

Customer Service: 1-800-460-7019

Includes:

www.fluidfaucets.com

F1001T Sleeve Tube and Cap

FP6024041 Citi Handle FP6001035-1PB Round Cover Plate

FP6098035L Curved Round Tub Spout







